# Sociable Objects Workshop

Instructor: Rob Faludi

#### Plan for Today

- Final Project Updates
- ZigBee Internet Gateway
- ZigBee Stack
- Profiles Clusters Endpoints
- Workshop
- Readings & Assignments

Final Project Updates

ZigBee Internet Gateway Demo

ZigBee Stack

# ZigBee Stack


ZigBee Layer	Description
PHY	Defines the physical operation of the ZigBee device including receive sensitivity, channel rejection, output power, number of channels, chip modulation, and transmission rate specifications. Most ZigBee applications operate on the 2.4 GHz ISM band at a 250kbps data rate. See the IEEE 802.15.4 specification for details.
MAC	Manages RF data transactions between neighboring devices (point to point). The MAC includes services such as transmission retry and acknowledgment management, and collision avoidance techniques (CSMA-CA).
Network	Adds routing capabilities that allows RF data packets to traverse multiple devices (multiple "hops") to route data from source to destination (peer to peer).
APS (AF)	Application layer that defines various addressing objects including profiles, clusters, and endpoints.
ZDO	Application layer that provides device and service discovery features and advanced network management capabilities.

Profiles Clusters Endpoints

### ZigBee Application Profiles

 collections of device descriptions and functionalities for a specific application

- public or private
- home automation
- smart energy profile
- RF4CE
- Green Power



## ZigBee Clusters


- subsets of application profiles
- define a function, service or action within a profile
  - level control
  - color control
  - thermostat messages



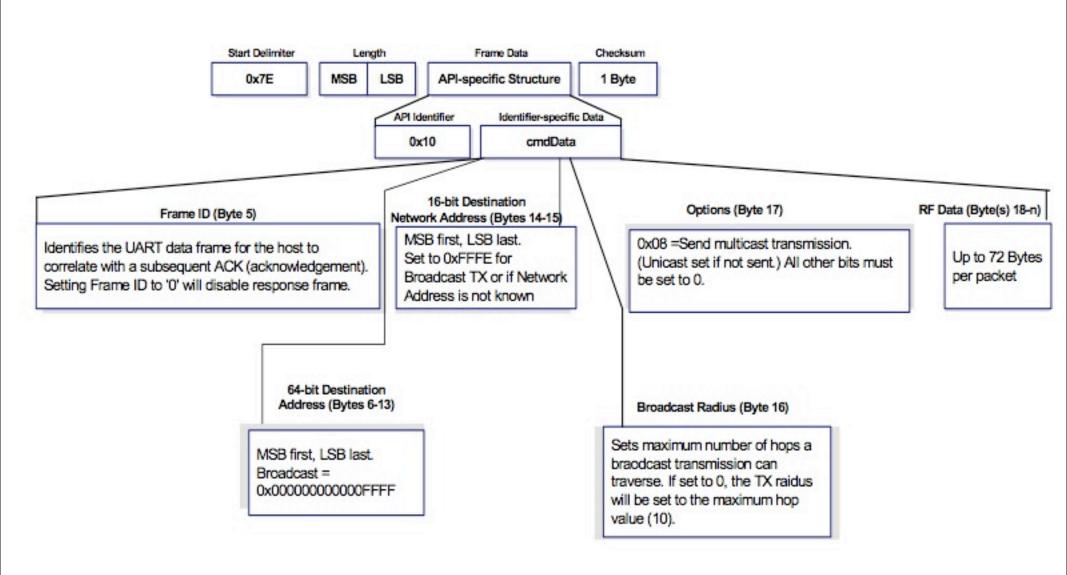


## ZigBee Endpoints

- kind of like ports in TCP/IP
- define running application
- 1-byte address

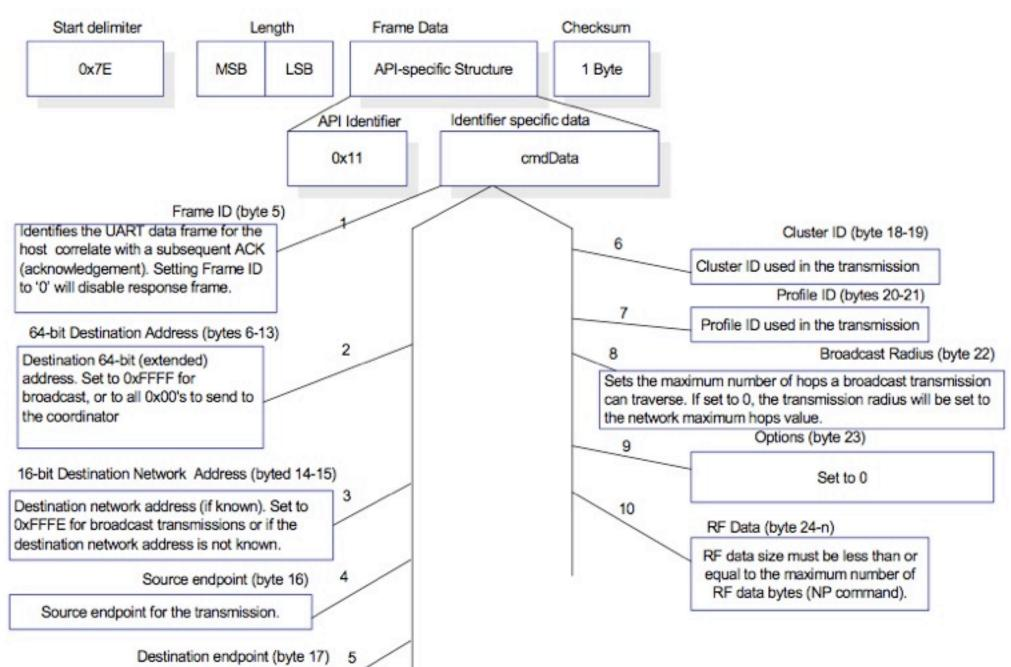


#### API Transmit Request



## ZigBee Explicit API Transmit Request

Destination endpoint for the transmission.



Final Projects



#### Final Project Suggested Timeline

- Week 10: Make observations, select your idea and finalize your group
- Week 11: Build a prototype and test it. Observe the results.
- Week 12: Build a revision and test it. Observe the results.
- Week 13: Create a final that works well, with a presentation and demo that tells its story
- Week 14: Final Presentations

## Readings and Assignments

- Assignments
  - Final Project: Build a revision and test it. Observer the results.